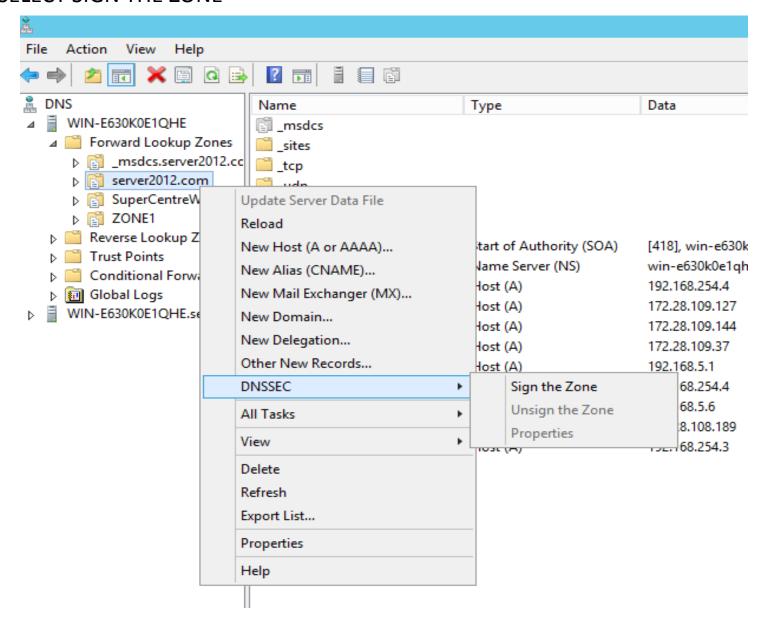
DNSSEC LAB

SIGNING THE ZONE LAB- RIGHT CLICK ON THE ZONE IN DNS MANAGER, SELECT DNSSEC. SELECT SIGN THE ZONE





DNS Security Extensions (DNSSEC)

Domain Name System Security Extensions (DNSSEC) is a suite of extensions that add security to the DNS protocol. Specifically, DNSSEC provides origin authority, data integrity, and authenticated denial of existence. DNSSEC provides the ability for DNS servers and resolvers to trust DNS responses by using digital signatures for validation.

To continue, click Next and this wizard will guide you through the zone signing process.

Don't show this page again

Learn more about DNSSEC

< Back

Next >

Signing Options

The DNS server supports three signing options.



Choose one of the options to sign the zone:

Customize zone signing parameters.

Signs the zone with a new set of zone signing parameters.

Sign the zone with parameters of an existing zone.

Signs the zone using parameters from an existing signed zone.

Zone Name:

O Use default settings to sign the zone.

Signs the zone using default parameters.

< Back

Next >

Key Master

Choose the Key Master for this zone.



The Key Master is a DNS server that generates and manages cryptographic keys for a DNSSEC protected zone. Any authoritative DNS server that hosts a primary copy of the zone can be the Key Master.

By default, the current DNS server is chosen to be the Key Master. You can also choose another DNS server as the Key Master for this zone.

- The DNS server WIN-E630K0E1QHE is the Key Master.
- Select another primary server as the Key Master:

.

< Back

Next >

Key Signing Key (KSK)

A KSK is an authentication key used to sign other keys.



The KSK is an authentication key that corresponds to a private key used to sign one or more other signing keys. Typically, the private key corresponding to a KSK will sign other keys used for signing the zone. A KSK may have a long validity period in order to provide a more stable secure entry point into the zone. The public key of a KSK is used as a trust anchor for validating DNS responses.

Click Next to configure key signing keys.

Don't show this page again

Learn more about KSK

< Back

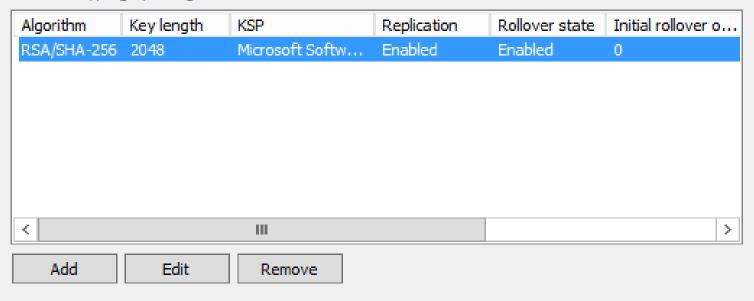
Next >

Key Signing Key (KSK)

Configure one or more KSKs



Configure parameters for at least one KSK. A maximum of three KSKs can be specified for each of the available cryptographic algorithms.



< Back Next > Cancel

Zone Signing Key (ZSK)

A ZSK is an authentication key used to sign the zone data.



The ZSK is an authentication key that corresponds to a private key used to sign zone data. Typically ZSKs are rolled over more frequently than KSKs.

Click Next to configure zone signing keys.

Don't show this page again

Learn more about ZSK

< Back

Next >



Zone Signing Key (ZSK)

Configure one or more ZSKs



Configure parameters for at least one ZSK. A maximum of three ZSKs can be specified for each of the available cryptographic algorithms.

| Algorithm | Key length | KSP | Rollover state | Initial rollover o | Rollover frequ |
|-----------|------------|--------|----------------|--------------------|----------------|
| | | | | | |
| | | | | | |
| | | | | | |
| | | | | | |
| | | | | | |
| | | | | | |
| < | | III | | | > |
| Add | Edit | Remove | | | |

< Back

Next >

New Zone Signing Key (ZSK)

| 00-0000-00000000000} | | |
|---------------------------------------|--|--|
| | | |
| RSA/SHA-256 ✓ | | |
| 1024 🗸 | | |
| Microsoft Software Key Storage Prov ∨ | | |
| 168 | | |
| 168 | | |
| 240 | | |
| | | |
| | | |
| 90 | | |
| 0 ^ | | |
| | | |

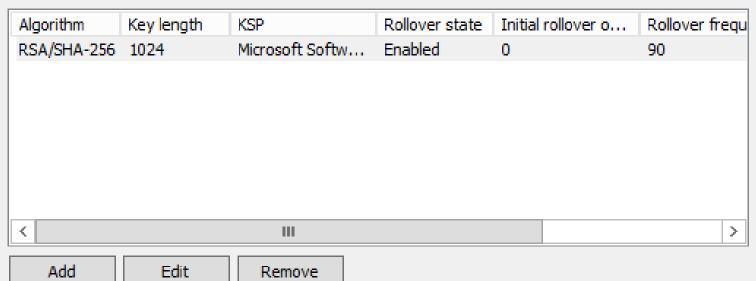


Zone Signing Key (ZSK)

Configure one or more ZSKs



Configure parameters for at least one ZSK. A maximum of three ZSKs can be specified for each of the available cryptographic algorithms.



< Back Next > Cancel

Next Secure (NSEC)

O Use NSEC

NSEC and NSEC3 resource records provide authenticated denial of existence.



Choose NSEC or NSEC3 for authenticated denial of existence.

| Use NSEC3 | | | | | | |
|--|----|---------------|--|--|--|--|
| Iterations: | 50 | ^ > | | | | |
| ✓ Generate and use a random salt of length: | 8 | ^ V | | | | |
| Use opt-out to cover unsigned delegations | | | | | | |
| (Recommended for zones with many unsigned delegations) | | | | | | |
| | | | | | | |

< Back Next > Cancel

Trust Anchors (TAs)

Configure distribution of trust anchors and rollover keys.



Fnable the distribution of trust anchors for this zone.

If this is also a domain controller, trust anchors for this zone will be distributed to all other DNS servers running on domain controllers in the forest. If this DNS server is not a domain controller, a trust anchor for this zone will be added only to the local trust anchor store. Selecting this option enables DNSSEC validation for this zone on all the servers where trust anchors are distributed.

▼ Enable automatic update of trust anchors on key rollover (RFC 5011).

< Back

Next >

Signing and Polling Parameters

Configure values for DNSSEC signing and polling.



DS record generation algorithm:

DS record TTL (seconds):

DNSKEY record TTL (seconds):

Secure delegation polling period (hours):

Signature inception (hours):

Offset from current time when the signature is created.

SHA-1 and SHA-256

3600

3600

12

1

÷

÷

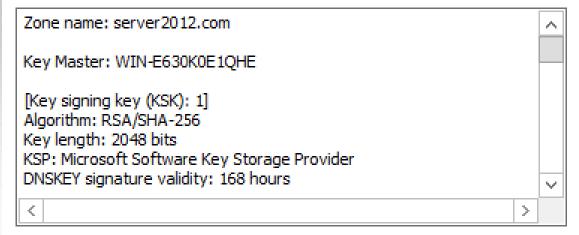
< Back

Next >



DNS Security Extensions (DNSSEC)

You have successfully configured the following parameters to sign the zone.



To configure different parameters, click Back.

To begin signing the zone, click Next.

To close the wizard without signing the zone, click Cancel.

< Back Next >

Signing the Zone

The parameters for the zone are applied and signing is initiated.



The zone has been successfully signed. Click Finish to close the wizard.

< Back

Finish

Cancel

П

The NRPT stores configurations and settings that are used to deploy DNS Security Extensions (DNSSEC), and also stores information related to DirectAccess, a remote access technology

The NRPT can be configured using Group Policy or by using the Windows Registry.

The preferred method of configuring the NRPT is with the Group Policy Management Editor.

The DNS client computer only performs DNSSEC validation on domain names where the NRPT has configured the DNS client computers to do so. A client computer that is running Windows 7 is DNSSEC-aware, but it does not perform validation. Instead, it relies on the security-aware DNS server to perform validation on its behalf

